## C-1110 Media and Rate Converters



perle.com/products/10-100-1000-media-converter-module.shtml

### 10/100/1000Base-T to 1000Base-X Conversion

- 10/100/1000Base-T to 1000Base-X Fiber Media Converters
- Connect 10/100 devices to Gigabit backbone
- · Extend network distances up to 160km
- Advanced features Smart Link Pass-Through, Fiber Fault Alert, Auto-MDIX and Loopback
- High density applications with Perle Media Converter Chassis



Installed in a high density Perle Media Converter Chassis, Perle's line of feature rich 10/100/1000 Rate Converting Media Converters transparently connects copper to fiber. Our 10/100/1000 Ethernet to Fiber Converters provide an economical path to extend the distance of an existing network, the life of non-fiber based equipment, or the distance between two devices.

Network Administrators can "see-everything" with Perle's advanced features such as Auto-Negotiation, Auto-MDIX, Link Pass-Through, Fiber Fault Alert, and Loopback. These cost and time saving features, along with a lifetime warranty and free worldwide technical support, make Perle's 10/100/1000 Media **Converter Modules** the smart choice for IT professionals.

# 10/100/1000 Rate Converting to Fiber Media Converter Features

Auto-Negotiation (802.3u)

The media converter supports auto negotiation. The 1000Base-X fiber interface negotiates according to 802.3 clause 37. The 10/100/1000Base-T negotiates according to 802.3 clause 28 and 40. The 1000Base-X will link up with its partner after the highest common denominator (HCD) is reached and the copper has linked up with its partner. The 1000Base-X will continue to cycle through negotiation transmitting a remote fault of offline (provided this is enabled through the switch setting) until the copper is linked up and the HCDs match.

The media converter supports auto-negotiation of full duplex, half duplex, remote fault, full duplex pause, asymmetric pause and Auto MDI-X.

Auto-MDIX	Auto-MDIX (automatic medium-dependant interface crossover) determine the copper ethernet interface to determine the type of cable connect or crossover) and automatically configures the connection when enaconverter can also correct for wires swapped within a pair.	ed (straight-through						
	The media converter will adjust for up to 120ns of delay skew betwe pairs.	en the 1000Base-T						
Smart Link Pass- Through	s- ethernet port will reflect the state of the 1000Base-X media converter port. This							
Fiber Fault Alert	With Fiber Fault Alert the state of the 1000Base-X receiver is passed transmitter. This provides fault notification to the partner device attact 1000Base-X interface of the media converter. If the 1000Base-X transmitter of this fault it will be turned on periodically to allow the condition partner device on the 1000Base-X be using a similar technique. This possibility of lockouts that occur with some media converters. Applied auto-negotiation is disabled.	ched to the nsmitter is off as a on to clear should the s eliminates the						
Pause (IEEE 802.3xy)	Pause signaling is an IEEE feature that temporarily suspends data transmission between two devices in the event that one of the devices becomes overwhelmed. The media converter supports pause negotiation on the 10/100/1000Base-T connection and 1000Base-X fiber connection.							
Duplex	Full and half duplex operation supported.							
Jumbo Packets	Transparent to jumbo packets up to 10KB.							
VLAN	Transparent to VLAN tagged packets.							
Remote Loopback	Capable of performing a loopback on the 1000Base-X fiber interface	·.						
Indicators								
Power / TS1	This green LED is turned on when power is applied to the me Otherwise it is off. The LED will blink when in Loopback test							
Fiber link of Receive act (LKF)								

Copper link on / Receive activity (LKC)	This green LED is operational only when power is applied. The LED is on when the 10/100/1000Base-T link is on and flashes with a 50% duty cycle when data is received.							
Fiber Duplex (FDF)	This green LED is operational only when power is applied. The LED is on when the 10/100/1000Base-X link is operatinal in full duplex mode. The LED is off when in half duplex.							
Copper Duplex (FDC)	This green LED is operational only when power is applied. The LED is on when the 10/100/1000Base-T link is operatinal in full duplex mode. The LED is off when in half duplex.							
10/100/1000 Speed	This multi-color LED is operational only when power is applied. The LED is green when the speed of the copper ethernet port is running at 1000 Mbps. The LED is orange when the speed of the copper Ethernet port is running at 100 Mbps. The LED is off when in 10 Mbps.							
Switches: On-Board								
Auto-Negotiation (802.3u)	Enabled (Default) - The media converter uses 802.3u Auto-negotiation on the 10/100/1000Base-T interface. It is set to advertise full duplex, half duplex, pause and remote fault capabilities.							

speed and duplex switches.

Disabled - The media converter sets the port according to the position of the

#### Link Mode

Link Mode provides a transparency to the state of the copper link allowing for simplified trouble shooting from the devices connected to the media converter. Normal (Default – Up)

With Fiber Auto Negotiation enabled when the copper link goes down the 1000Base-X link is brought down. The 1000Base-X link will advertise Remote Fault (Link Fault).

With Fiber Auto Negotiation disabled the state of the copper link has no effect on the 1000Base-X link.

### Smart Link Pass Through (Down)

With Fiber Auto Negotiation enabled the behavior is as follows. When the copper link goes down the 1000Base-X link is brought down. The 1000Base-X link will advertise Remote Fault (Link Fault). When Remote Fault (Link Fault) is received on the 1000Base-X interface the copper transmitter will be turned off. When the copper receiver is off the 1000Base-X transmitter will be turned off. When the 1000Base-X receiver goes off the copper transmitter will be turned off.

With Fiber Auto-Negotiation disabled the behavior is as follows. When the copper receiver is off the 1000Base-X transmitter will be turned off. When the 1000Base-X receiver goes off the copper transmitter will be turned off.

### **Fiber Fault Alert**

The Fiber Fault Alert switch has meaning when Auto-Negotiation is disabled Enabled (Default - Up)

When the 1000Base-X receiver is off the 1000Base-X transmitter is turned off. Periodically the 1000Base-X receiver will be turned on for a short period to allow the condition to clear if the 1000Base-X link partner is using a similar feature.

Disabled (Down)

### Remote Loopback

The media converter can perform a loopback on the 1000Base-X fiber interface. Disabled (Default - Up)

*Enabled* - The 1000Base-X receiver is looped to the 1000Base-X transmitter. The copper transmitter is taken off the interface.

# Auto-MDIX (Strap)

If Auto-Negotiation (802.3u) is enabled, the media converter determines the current cable pinout to use on the copper interface. If Auto-Negotiation (802.3u) is disabled the Media converter will use the RX Energy method on the copper interface to set the port MDI or MDIX whichever is appropriate.

Enabled (Default) - Either a straight-through or crossover type cable can be used to connect the media converter to the device on the other end of the cable.

Disabled - If the partner device on the other end of the cable does not have the Auto-MDIX feature a specific cable, either a straight-through or crossover will be required to ensure that the media converter's transmitter and the partner devices transmitter are connected to the others receiver. The Media converter's 100Base-TX port is configured as MDI-X with this switch setting.

Speed Copper
--------------

100 (Default)

10

**Duplex Copper** 

Full (Default)

Half

**Duplex Fiber** 

Full (Default)

Half

### **Connectors**

10/100/1000Base-

RJ45 connector

Т

2 pair CAT5, EIA/TIA 568A/B or better cable for 10/100.

4 pair CAT5 UTP cable for Gigabit.

Magnetic Isolation

1.5kv

# Filtering

**Filtering** 

1024 MAC Addresses

### **Frame Specifications**

**Buffer** 

1000 Kbits frame buffer memory

Size

Maximum frame size of 10,240 bytes -- Gigabit

Maximum frame size of 2048 bytes -- Fast Ethernet

### **Environmental Specifications**

Operating

0 C to 50 C (32 F to 122 F)

Temperature

Storage Temperature	minimum range of -25 C to 70 C (-13 F to 158 F)							
Operating Humidity	5% to 90% non-condensing							
Storage Humidity	5% to 95% non-condensing							
Operating Altitude	Up to 3,048 meters (10,000 feet)							
Heat Output (BTU/HR)	7.2							
Maximum Power Consumption (Watts)	2.1							
MTBF (Hours)	598,000 Calculation model based on MIL-HDBK-217-FN2 @ 30 °C							
Mechanical - Hot Swapping Card								
Edge Connecter	32 pin DIN 41612 / IEC 60603-2 Type B/2 Male. First make, last break for ground and power							
Card insertion and removal	Captive thumb screws enable fast insertion and removal. Can be further tighten with a screwdriver.							
Product Weight								
Weight	0.15 kg, 0.33 lbs							
Packaging								
Shipping Weight	0.33 kg, .73 lbs							
Shipping Dimensions	203 x 38 x 152 mm, 8 x 1.5 x 6 inches							
Regulatory Approv	vals							
Emissions	FCC Part 15 Class A, EN55022 Class A							
	CISPR 22 Class A CISPR 32:2015/EN 55032:2015 (Class A) CISPR 24:2010/EN 55024:2010							

	EN61000-3-2
Immunity	EN55024
	UL/EN/IEC 62368-1
	CAN/CSA C22.2 No. 62368-1
	UL 60950-1
	IEC 60950-1(ed 2); am1, am2
	EN 60950-1:2006+A11:2009+A1:2010+A12:2011+A2:2013
Electrical Safety	CE
	EN 60825-1:2007
	Fiber optic transmitters on this device meet Class 1 Laser safety requirements per
	IEC-60825 FDA/CDRH standards and comply with 21CFR1040.10 and
Laser Safety	21CFR1040.11.
Environmental	Reach, RoHS and WEEE Compliant
	ECCN: 5A991
	HTSUS Number: 8517.62.0020
Other	Perle Limited Lifetime Warranty

# Select a Model to obtain a Part Number - Unmanaged Media Converter Chassis Modules - 10/100/1000 to Fiber

				Receive (dBm)		Power			Core	Modal	
Connector	Туре	Min	Max	Min	Max	Budget (dBm)	Wavelength (nm)	Fiber Type	Size (um)	Bandwidth (MHz* Km)	Operating Distance
Dual SC	1000Base-SX	-9.5	-4.0	-17.0	-3.0	7.5	850	MMF	62.5	160	220 m (722 ft)
									62.5	200	275 m (902 ft)
									50	400	500 m (1,640 ft)
									50	500	550 m (1,804 ft)
									50	2000	1000 m (3281 ft)
Dual LC	1000Base-SX	-9.5	-4.0	-17.0	-3.0	7.5	850	MMF	62.5	160	220 m (722 ft)
									62.5	200	275 m (902 ft)
	Dual SC	Dual SC 1000Base-SX	Connector Type Min  Dual SC 1000Base-SX -9.5	Dual SC 1000Base-SX -9.5 -4.0	Connector         Type         Min         Max         Min           Dual SC         1000Base-SX         -9.5         -4.0         -17.0	Connector         Type         Min         Max         Min         Max           Dual SC         1000Base-SX         -9.5         -4.0         -17.0         -3.0	Connector         Type         Min         Max         Min         Max         Max         Max         Power Budget (dBm)           Dual SC         1000Base-SX         -9.5         -4.0         -17.0         -3.0         7.5	Connector Type Min Max Min Max Was Wavelength (dBm) (dBm) Wavelength (nm)  Dual SC 1000Base-SX -9.5 -4.0 -17.0 -3.0 7.5 850	Connector   Type   Min   Max   Min   Max   Max   Hungary   Mayelength   Fiber   Type	Connector   Type   Min   Max   Min   Min   Min   Max   Min   Min   Min   Max   Min   Min	Connector   Type   Min   Max   Min   Min   Max   Min   Min   Max   Min   Min   Max   Min   Min   Min   Max   Min   Min   Min   Min   Min   Min   Min

										50	400	500 (1,6
										50	500	550 (1,
										50	2000	10
C-1110-M2ST05	Dual ST	1000Base-SX	-9.5	-4.0	-17.0	-3.0	7.5	850	MMF	62.5	160	22
										62.5	200	27
										50	400	50 (1,
										50	500	55 (1,
										50	2000	10
C-1110-M2SC2	Dual SC	1000Base-LX	-6.0	0.0	-17.0	-0.0	11	1310	MMF	62.5	160	2 (1.
										50	500	10
C-1110-M2ST2	Dual ST	1000Base-LX	-6.0	0.0	-17.0	-0.0	11	1310	MMF	62.5	160	2 (1.
										50	500	10
C-1110-M2LC2	Dual LC	1000Base-LX	-9.0	-1.0	-19.0	-1.0	10	1310	MMF	62.5	160	2 (1
										50	500	10
C-1110-S2SC10	Dual SC	1000Base-LX/LH	-9.5	-3.0	-20.0	-3.0	10.5	1310	MMF*	62.5	500	55 (1
										50	400	55 (1
										50	400	55 (1
									SMF	**	-	10
C-1110-S2LC10	Dual LC	1000Base-LX/LH	-9.5	-3.0	-20.0	-3.0	10.5	1310	MMF*	62.5	500	55 (1
										50	400	55 (1,
										50	400	55 (1
									SMF	**	-	10
C-1110-S2ST10	Dual ST	1000Base-LX/LH	-9.5	-3.0	-20.0	-3.0	10.5	1310	MMF*	62.5	500	55
										50	400	55 (1
										50	400	55

									SMF	**	-	10 km (6.2 mi)
C-1110-S2SC40	Dual SC	1000Base-EX	-2.0	2.0	-23.0	-3.0	21.0	1310	SMF	**	-	40 km (25 mi)
C-1110-S2LC40	Dual LC	1000Base-EX	-3.0	2.0	-23.0	-3.0	20.0	1310	SMF	**	-	40 km (25 mi)
C-1110-S2ST40	Dual ST	1000Base-EX	-2.0	2.0	-23.0	-3.0	21.0	1310	SMF	**	-	40 km (25 mi)
C-1110-S2SC70	Dual SC	1000Base-ZX	-2.0	5.0	-23.0	-3.0	21.0	1550	SMF	-	-	70 km (43 mi)
C-1110-S2LC70	Dual LC	1000Base-ZX	0.0	5.0	-23.0	-3.0	23.0	1550	SMF	-	-	70 km (43 mi)
C-1110-S2ST70	Dual ST	1000Base-ZX	-2.0	5.0	-23.0	-3.0	21.0	1550	SMF	-	-	70 km (43 mi)
C-1110-S2SC120	Dual SC	1000Base-ZX	0.0	5.0	-32.0	-9.0	32	1550	SMF	-	-	120 km (75 mi)
C-1110-S2LC120	Dual LC	1000Base-ZX	0.0	5.0	-32.0	-9.0	32	1550	SMF	-	-	120 km (75 mi)
C-1110-S2ST120	Dual ST	1000Base-ZX	0.0	5.0	-32.0	-9.0	32	1550	SMF	-	-	120 km (75 mi)
C-1110-S2SC160	Dual SC	1000Base-ZX	2.0	5.0	-34.0	-9.0	36.0	1550	SMF	-	-	160 km (100 mi)
C-1110-S2LC160	Dual LC	1000Base-ZX	2.0	5.0	-34.0	-9.0	36.0	1550	SMF	-	-	160 km (100 mi)
C-1110-S2ST160	Dual ST	1000Base-ZX	2.0	5.0	-34.0	-9.0	36.0	1550	SMF	-	-	160 km (100 mi)

# Single Fiber Models Recommended use in pairs

							Power			Core	Modal	
Model	Connector	Туре	Min	Max	Min	Max	Budget (dBm)	Wavelength (nm)	Fiber Type	Size (um)	Bandwidth (MHz* Km)	Operating Distance
C-1110-M1SC05U	Single SC	1000Base-BX-U	-10.0	-4.0	-17.0	-3.0	7.0	1310 / 1550	MMF	62.5	500	500 m (1,640 ft)
										50	500	500 m (1,640 ft)
C-1110-M1SC05D	Single SC	1000Base-BX-D	-10.0	-4.0	-17.0	-3.0	7.0	1550 / 1310	MMF	62.5	500	500 m (1,640 ft)
										50	500	500 m (1,640 ft)
C-1110-S1SC10U	Single SC	1000Base-BX-U	-9.0	-3.0	-20.0	-3.0	11.0	1310 / 1490	SMF	**	-	10 km (6.2 mi)
C-1110-S1SC10D	Single SC	1000Base-BX-D	-9.0	-3.0	-20.0	-3.0	11.0	1490 / 1310	SMF	**	-	10 km (6.2 mi)
C-1110-S1SC20U	Single SC	1000Base-BX-U	-8.0	-3.0	-22.0	-3.0	14.0	1310 / 1490	SMF	**	-	20 km (12.4 mi)
C-1110-S1SC20D	Single SC	1000Base-BX-D	-8.0	-3.0	-22.0	-3.0	14.0	1490 / 1310	SMF	**	-	20 km (12.4 mi)
C-1110-S1SC40U	Single SC	1000Base-BX-U	-3.0	2.0	-23.0	-3.0	20.0	1310 / 1490	SMF	**	-	40 km (25 mi)

C-1110-S1SC40D	Single SC	1000Base-BX-D	-3.0	2.0	-23.0	-3.0	20.0	1490 / 1310	SMF	**	-	40 km (25 mi)
C-1110-S1SC80U	Single SC	1000Base-BX-U	-2.0	3.0	-26.0	-3.0	24.0	1510 / 1590	SMF	-	-	80 km (50 mi)
C-1110-S1SC80D	Single SC	1000Base-BX-D	-2.0	3.0	-26.0	-3.0	24.0	1590 / 1510	SMF	-	-	80 km (50 mi)
C-1110-S1SC120U	Single SC	1000Base-BX-U	-3.0	2.0	-34.0	-9.0	31	1510 / 1590	SMF	-	-	120 km (75 mi)
C-1110-S1SC120D	Single SC	1000Base-BX-D	-3.0	2.0	-34.0	-9.0	31	1590 / 1510	SMF	-	-	120 km (75 mi)

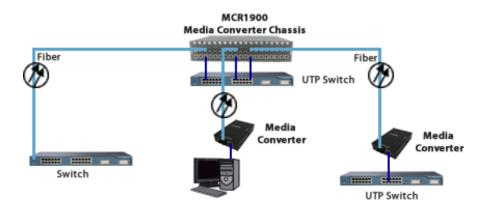
The minimum fiber cable distance for all converters listed is 2 meters.

\*A mode-conditioning adapter as specified by the IEEE standard, is required regardless of the span length. Note how the mode conditioning adapter for 62.5-um fibers has a different specification from the mode-conditioning adapter for 50-um fibers.

\*\*ITU-T G.652 SMF as specified by the IEEE 802.3z standard.

### High Density Fiber Distribution from UTP Switch Equipment at Corporate Headquarters

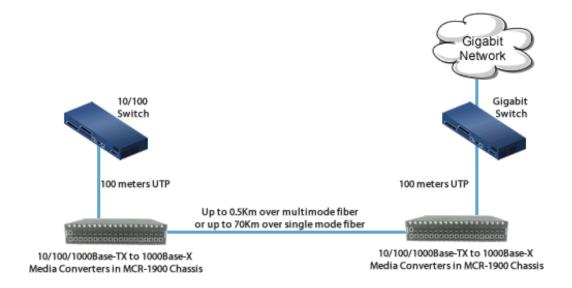
In this enterprise campus application, up to 19 Perle C-1110 10/100/1000 Media Converters are installed in the MCR1900 Media Converter Chassis. A remote fiber enabled Ethernet switch is connected directly to the central MCR1900 Chassis. A standalone S-1110 Media Converter converts the fiber to Ethernet in a fiber-to-desktop application. Another S-1110 Fiber Media Converter is connected to a remote office Ethernet switch. In all cases, multimode or single-mode fiber can be used. Fiber links can be extended up to 120km using single-mode fiber.



Bridge 10/100 Devices to gigabit Backbone

## Connect 10/100 devices to Gigabit Backbone


Devices on a 10/100 ethernet switch can be connected to a Gigabit backbone through the use of rate converting 10/100/1000 Media Converters.



Single Mode / Single Fiber

### Connect copper ports over a single fiber strand (also referred to as "Bi-Directional" BiDi)

When Single Strand fiber is used, a pair of Single Fiber Media Converters is needed for the copper to fiber conversion. Perle Single Fiber Media Converters are also referred to as "Up/Down" models. For example the C-1110-S1SC10 **U** ("Up") and C-1110-S1SC10 **D** ("Down"), shown below, must be used in pairs. An "**U**p" must be matched with a "**D**own" peer to deal with transmit and receive frequencies separately.



### C-1110-S1SC10UC-1110-S1SC10D

The majority of installations for single mode fiber media converters are of the "dual connector" or "dual fiber" type where one fiber connection is used for transmit, the other for receive. These are physically "crossed" to match up the Transmit/Receive links.

However, to reduce costs, or where there are limits on available fiber, WDM technology may be utilized. WDM uses separate transmit and receive frequencies to communicate on a single fiber strand. WDM technology relies on the fact that optical fibers can carry many wavelengths of light simultaneously without interaction between each wavelength. Thus, a single fiber can carry many separate wavelength signals or channels simultaneously.

So remember, if Single Strand fiber is used, you will need an "**Up**" Media Converter on one side and a "**Down**" Media Converter on the other for copper to fiber conversion.

Perle offers a wide variety of Single Fiber ("**U**p/**D**own") Media Converters to connect 10BaseT, Fast Ethernet and Gigabit to single fiber. Whether you need Managed or Unmanaged, Standalone or Modular Chassis Based, 20km or 120km, Perle has the right model to meet your fiber conversion requirement.

Product	Description	Power	Product
Image		Cord	Number
	C-1110-M2SC05 - 10/100/1000 Gigabit Ethernet Media and Rate Converter Module for MCR Chassis. 10/100/1000Base-T (RJ-45) [100 m/328 ft.] to 1000Base-SX 850nm multimode (SC) [550 m/1804 ft.]	None	05051600

Product Image	Description	Power Cord	Product Number
	C-1110-M2LC05 - 10/100/1000 Gigabit Ethernet Media and Rate Converter Module for MCR Chassis. 10/100/1000Base-T (RJ-45) [100 m/328 ft.] to 1000Base-SX 850nm multimode (LC) [550 m/1804 ft.]	None	05051610
	C-1110-M2ST05 - 10/100/1000 Gigabit Ethernet Media and Rate Converter Module for MCR Chassis. 10/100/1000Base-T (RJ-45) [100 m/328 ft.] to 1000Base-SX 850nm multimode (ST) [550 m/1804 ft.].	None	05051710
	C-1110-M2SC2 - 10/100/1000 Gigabit Ethernet Media and Rate Converter Module. 10/100/1000Base-T (RJ-45) [100 m/328 ft.] to 1000Base-LX 1310nm Extended multimode (SC) [2km /6562 ft.]	None	05041970
	C-1110-M2LC2 - 10/100/1000 Gigabit Ethernet Media and Rate Converter Module. 10/100/1000Base-T (RJ-45) [100 m/328 ft.] to 1000Base-LX 1310nm Extended multimode (LC) [2km /6562 ft.]	None	05041990
	C-1110-M2ST2 - 10/100/1000 Gigabit Ethernet Media and Rate Converter Module. 10/100/1000Base-T (RJ-45) [100 m/328 ft.] to 1000Base-LX 1310nm Extended multimode (ST) [2km /6562 ft.]	None	05041980
	C-1110-S2SC10 - 10/100/1000 Gigabit Ethernet Media and Rate Converter Module for MCR Chassis. 10/100/1000Base-T (RJ-45) [100 m/328 ft.] to 1000Base-LX/LH 1310 nm single mode (SC) [10 km/6.2 miles] or multimode (SC) [550 m/1804 ft.] using	None	05051630

Product Image	Description	Power Cord	Product Number
	C-1110-S2LC10 - 10/100/1000 Gigabit Ethernet Media and Rate Converter Module for MCR Chassis. 10/100/1000Base-T (RJ-45) [100 m/328 ft.] to 1000Base-LX/LH 1310 nm single mode (LC) [10 km/6.2 miles] or multimode (LC) [550 m/1804 ft.] using	None	05051620
	C-1110-S2ST10 - 10/100/1000 Gigabit Ethernet Media and Rate Converter Module for MCR Chassis. 10/100/1000Base-T (RJ-45) [100 m/328 ft.] to 1000Base-LX/LH 1310 nm single mode (ST) [10 km/6.2 miles] or multimode (ST) [550 m/1804 ft.] using	None	05051720
	C-1110-S2SC40 - 10/100/1000 Gigabit Ethernet Media and Rate Converter Module for MCR Chassis. 10/100/1000Base-T (RJ-45) [100 m/328 ft.] to 1000Base-EX 1310 nm single mode (SC) [40 km/24.9 miles].	None	05051690
	C-1110-S2LC40 - 10/100/1000 Gigabit Ethernet Media and Rate Converter Module for MCR Chassis. 10/100/1000Base-T (RJ-45) [100 m/328 ft.] to 1000Base-EX 1310 nm single mode (LC) [40 km/24.9 miles]	None	05051640
	C-1110-S2ST40 - 10/100/1000 Gigabit Ethernet Media and Rate Converter Module for MCR Chassis. 10/100/1000Base-T (RJ-45) [100 m/328 ft.] to 1000Base-EX 1310 nm single mode (ST) [40 km/24.9 miles]	None	05051730
	C-1110-S2SC70 - 10/100/1000 Gigabit Ethernet Media and Rate Converter Module for MCR Chassis. 10/100/1000Base-T (RJ-45) [100 m/328 ft.] to 1000Base-ZX 1550 nm single mode (SC) [70 km/43.5 miles]	None	05051650

Product Image	Description	Power Cord	Product Number
	C-1110-S2LC70 - 10/100/1000 Gigabit Ethernet Media and Rate Converter Module for MCR Chassis. 10/100/1000Base-T (RJ-45) [100 m/328 ft.] to 1000Base-ZX 1550 nm single mode (LC) [70 km/43.5 miles	None	05051660
	C-1110-S2ST70 - 10/100/1000 Gigabit Ethernet Media and Rate Converter Module for MCR Chassis. 10/100/1000Base-T (RJ-45) [100 m/328 ft.] to 1000Base-ZX 1550 nm single mode (ST) [70 km/43.5 miles]	None	05051740
	C-1110-S2SC120 - 10/100/1000 Gigabit Ethernet Media and Rate Converter Module. 10/100/1000Base-T (RJ-45) [100 m/328 ft.] to 1000Base-EZX 1550 nm single mode (SC) [120 km/74.6 miles]	None	05051760
	C-1110-S2LC120 - 10/100/1000 Gigabit Ethernet Media and Rate Converter Module. 10/100/1000Base-T (RJ-45) [100 m/328 ft.] to 1000Base-EZX 1550 nm single mode (LC) [120 km/74.6 miles]	None	05051770
	C-1110-S2ST120 - 10/100/1000 Gigabit Ethernet Media and Rate Converter Module. 10/100/1000Base-T (RJ-45) [100 m/328 ft.] to 1000Base-EZX 1550 nm single mode (ST) [120 km/74.6 miles]	None	05051750
	C-1110-S2SC160 - 10/100/1000 Gigabit Ethernet Media and Rate Converter Module. 10/100/1000Base-T (RJ-45) [100 m/328 ft.] to 1000Base-ZX 1550 nm single mode (SC) [160 km/100 miles]	None	05051910

Product Image	Description	Power Cord	Product Number
	C-1110-S2LC160 - 10/100/1000 Gigabit Ethernet Media and Rate Converter Module. 10/100/1000Base-T (RJ-45) [100 m/328 ft.] to 1000Base-ZX 1550 nm single mode (LC) [160 km/100 miles]	None	05051920
	C-1110-S2ST160 - 10/100/1000 Gigabit Ethernet Media and Rate Converter Module. 10/100/1000Base-T (RJ-45) [100 m/328 ft.] to 1000Base-ZX 1550 nm single mode (ST) [160 km/100 miles]	None	05051890
	<b>C-1110-M1SC05U - 10/100/1000 Gigabit Ethernet Media and Rate Converter Module.</b> 10/100/1000BASE-T (RJ-45) [100 m/328 ft.] to 1000Base-BX 1310nm TX / 1550nm RX single strand fiber, multimode (SC) [550 m/1804 ft]	None	05041870
	C-1110-M1SC05D - 10/100/1000 Gigabit Ethernet Media and Rate Converter Module. 10/100/1000BASE-T (RJ-45) [100 m/328 ft.] to 1000Base-BX 1550nm TX / 1310nm RX single strand fiber, multimode (SC) [550 m/1804 ft]	None	05041860
	C-1110-S1SC10U - 10/100/1000 Gigabit Ethernet Media and Rate Converter Module for MCR Chassis. 10/100/1000Base-T (RJ-45) [100 m/328 ft.] to 1000Base-BX 1310nm TX / 1490nm RX single fiber single mode (SC) [10 km/6.2 miles]	None	05051670
	C-1110-S1SC10D - 10/100/1000 Gigabit Ethernet Media and Rate Converter Module for MCR Chassis. 10/100/1000Base-T (RJ-45) [100 m/328 ft.] to 1000Base-BX 1490nm TX / 1310nm RX single fiber single mode (SC) [10 km/6.2 miles]	None	05051680

Product Image	Description	Power Cord	Product Number
	C-1110-S1SC20U - 10/100/1000 Gigabit Ethernet Media and Rate Converter Module. 10/100/1000Base-T (RJ-45) [100 m/328 ft.] to 1000Base-BX 1310nm TX / 1490nm RX single strand fiber, single mode (SC) [20 km/12.4 miles]	None	05051930
	C-1110-S1SC20D - 10/100/1000 Gigabit Ethernet Media and Rate Converter Module. 10/100/1000Base-T (RJ-45) [100 m/328 ft.] to 1000Base-BX 1490nm TX / 1310nm RX single strand fiber, single mode (SC) [20 km/12.4 miles]	None	05051940
	C-1110-S1SC40U - 10/100/1000 Gigabit Ethernet Media and Rate Converter Module. 10/100/1000Base-T (RJ-45) [100 m/328 ft.] to 1000Base-BX 1310nm TX / 1490nm RX single strand fiber, single mode (SC) [40 km/25 miles]	None	05051950
	C-1110-S1SC40D - 10/100/1000 Gigabit Ethernet Media and Rate Converter Module. 10/100/1000Base-T (RJ-45) [100 m/328 ft.] to 1000Base-BX 1490nm TX / 1310nm RX single strand fiber, single mode (SC) [40 km/25 miles]	None	05051960
	C-1110-S1SC80U - 10/100/1000 Gigabit Ethernet Media and Rate Converter Module. 10/100/1000Base-T (RJ-45) [100 m/328 ft.] to 1000Base-BX 1510nm TX / 1590nm RX single strand fiber, single mode (SC) [80 km/50 miles]	None	05051970

Product Image	Description	Power Cord	Product Number
	C-1110-S1SC80D - 10/100/1000 Gigabit Ethernet Media and Rate Converter Module. 10/100/1000Base-T (RJ-45) [100 m/328 ft.] to 1000Base-BX 1590nm TX / 1510nm RX single strand fiber, single mode (SC) [80 km/50 miles]	None	05051980
	C-1110-S1SC120U - 10/100/1000 Gigabit Ethernet Media and Rate Converter Module. 10/100/1000Base-T (RJ-45) [100 m/328 ft.] to 1000Base-BX 1510nm TX / 1590nm RX single strand fiber, single mode (SC) [120 km/75 miles]	None	05051990
	C-1110-S1SC120D - 10/100/1000 Gigabit Ethernet Media and Rate Converter Module. 10/100/1000Base-T (RJ-45) [100 m/328 ft.] to 1000Base-BX 1590nm TX / 1510nm RX single strand fiber, single mode (SC) [120 km/75 miles]	None	05051590

Copyright © 1996 - 2022 Perle. All Rights Reserved